# choices for change

## Summary

Summary of **ofi**'s sustainability strategy for delivering transformative change by 2030



Contents								
1. 2.	3.	4.	5.	6.	7.	8.	9	
troduction3Vision and goals7message from ur CEO3Vision and long-term ambitions7/ho we are ant to Palate4Looking to 20308Our 2030 targets9	Prosperous farmers10Our targets10Our action plan for prosperous farmers11	Thriving communities13Our targets13Our action plan for safeguarding children's and human rights14Our action plan for improved nutrition and health15	Climate action17Our targets17Our climate action plan18	the living world	Supply chain excellence24Overview25The technology supporting supply chain excellence	sustainability real for our customers	<ul> <li>27 Contact details and additional information</li> <li>27</li> </ul>	



Introduction



### A message from our CEO

It's over thirty years since I visited my first farming village in West Africa. I was struck by how little the farmers got for their hard labour through the year. And how much we could transform their lives by offering access to timely farm inputs and pre-financing, and effective training to help improve their yields and incomes. We did not call these efforts 'sustainability programs' at that time, but that acute realization and focus to 'be the change' for farming communities is still at the core of our business model and guides the ofi Purpose even today.

Beyond impacting farmer livelihoods, which remains a key imperative, our expert teams are working with our many partners, including customers, NGOs, certification agencies, development finance institutions, local governments and of course, the farmers themselves to tackle the entrenched social issues in the communities where we work and climate change, which is increasingly affecting farmers and their crops. Regenerating landscapes where agriculture and nature co-exist is equally vital.

We are able to do this because of our presence in the heart of farming communities, and the integrated capacity that we have built to deliver the final ingredients and solutions to our customers globally through our manufacturing plants and innovation centres in the major consumption markets. This enables us to create real impact across the supply chain and equip customers with a powerful provenance narrative for their consumers, while also catering to the increasing regulatory reporting and compliance requirements.

Our purpose – to 'Be the change for good food and a healthy future' – constantly guides us in making these choices and driving the major change that the farmers, communities, and nature need.

I am proud to share with you our Choices for Change strategy including our concrete **ofi** wide 2030 sustainability targets. Our ambition is to be the preferred partner for positive change for every stakeholder in our value chain, from plant to palate.

So come 'Be the change' with us.

A. Shekhar, Executive Director & CEO

sustainability

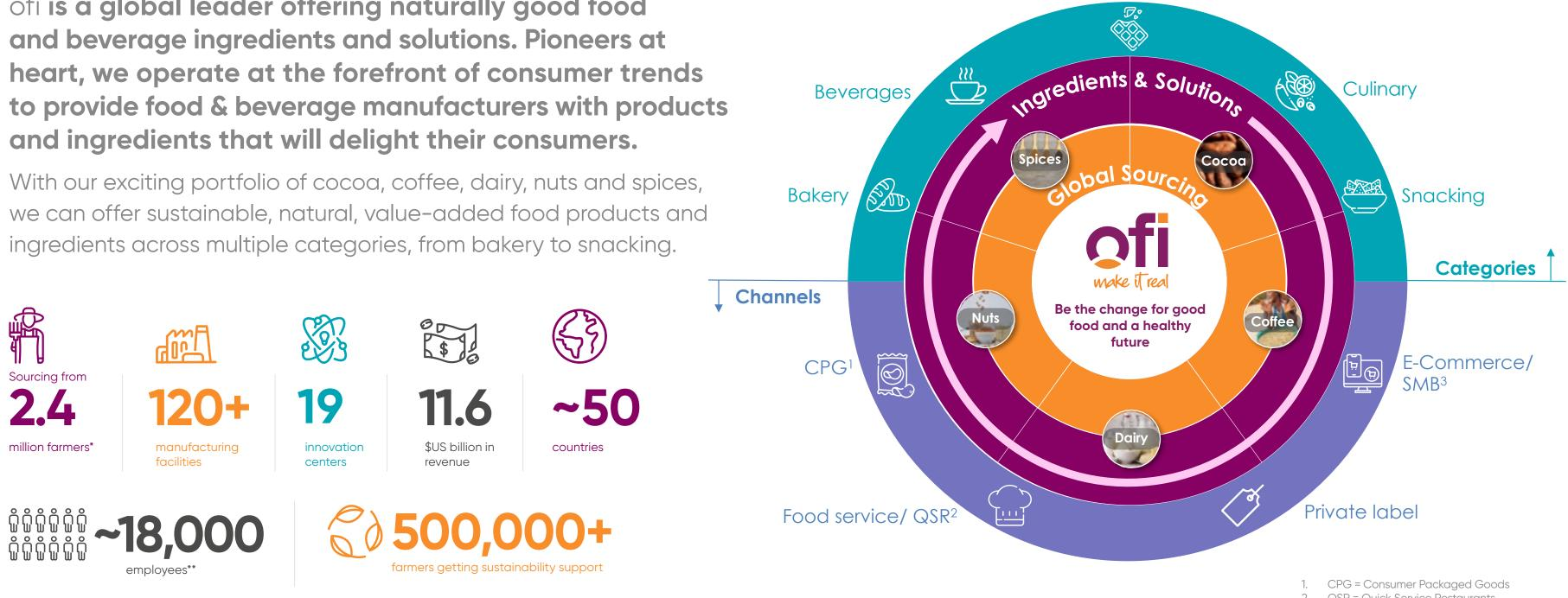




Introduction	Vision and	Prosperous	Thriving	Climate	Regenerating	Supply chain
	goals	farmers	communities	action	the living world	excellence

### Who we are

ofi is a global leader offering naturally good food







### Confectionery

- QSR = Quick Service Restaurants
- SMB = Small & Medium Business

Introduction	Vision and	Prosperous	Thriving	Climate	Regenerating	Supply chain
	goals	farmers	communities	action	the living world	excellence

### We partner at every step to create real change from plant to palate

Sourcing at farmgate Long-standing heritage in sourcing origins, with deep-rooted presence across major cocoa, coffee, nuts, and spices origins, offering reliability and security of supply

Convening partnerships for impact

Multi-stakeholder programs, with expert ofi country teams, help drive the right practices, building resilience in farming communities, sustainability impact, and risk reduction for customers

Manufacturing with care

Processing at origin

Processing facilities in origin help to improve market access for local farming communities, enhance chain of custody, and reduce waste transportation

Innovation everywhere Sustainability and culinary expertise enables innovation across the value chain, from enhancing transparency with digital tools, to responding to latest health, nutrition, and flavor trends

sustainability

details and additional



Global manufacturing teams deliver high-quality ingredients, while focusing on decarbonization

**Delivering good** food choices

Sustainable ingredients and solutions from a globally integrated supply chain help delight consumers as well as help support corporate and regulatory requirements







### Introduction from our CSO

### As sustainability experts embedded in farming communities, we offer our partners and customers the traceability, capability, insights and choices to drive positive change.

Every day, we make choices. Many of these choices depend on others: consumers rely on the makers of their chocolate bar, chilli sauce or cappuccino to make the right choices when it comes to ethical production. Those manufacturers and retailers rely on the choices made further down the value chain, including those made by their ingredient partners, who in turn rely on choices made by governments, and their own suppliers, including farmers. But farmers facing a daily struggle with poverty, lack of knowledge, and climate change, may have few if any choices that are good for both them and for nature.

Choices create both opportunities and consequences. Enabling better choices to be made, right across the value chain, is the essence of this strategy. We aim to view every choice we make through the lens of our Purpose to **'Be the change for good food and a healthy future'**. And every choice must seek to deliver an impact that is real and measurable. This has driven our focus on four priority areas: Prosperous farmers, Thriving communities, Climate action and Regenerating the living world.

Success relies on a strong foundation of **supply chain excellence**. This means traceability through the supply chain, the collection of data which can be shared with farmers and with customers, and the understanding of risks and ways to mitigate them, so we can collectively drive positive impact.

ofi can only make these positive choices today because of the investment choices we have already made, building a 500 people-strong sustainability team across multiple supply chains, origins, and products.

This strategy lays out what our ambitions are, what we aspire to deliver by 2030 and how we aim to make this real – with our farmers, our customers and other partners across our supply chains. It is how we will achieve our vision to be the **preferred partner of choice for positive change**.

K. van Yoppe

Making sustainability real for our customers Contact details and additional information





Roel van Poppel, Chief Sustainability Officer

Introduction	Vision and	Prosperous	Thriving	Climate	Regenerating	Supply chain
	goals	farmers	communities	action	the living world	excellence

As sustainability experts embedded in farming communities, we offer our customers and partners the traceability, capability, insights and choices to drive positive change.

Through this collaborative approach, we aim to continue:

Helping farmers and workers in our supply chains to **prosper** 

Safeguarding human and children's rights in thriving communities

Achieving **net zero GHG** emissions by 2050

And realize our vision to be the preferred partner for positive change.

sustainability

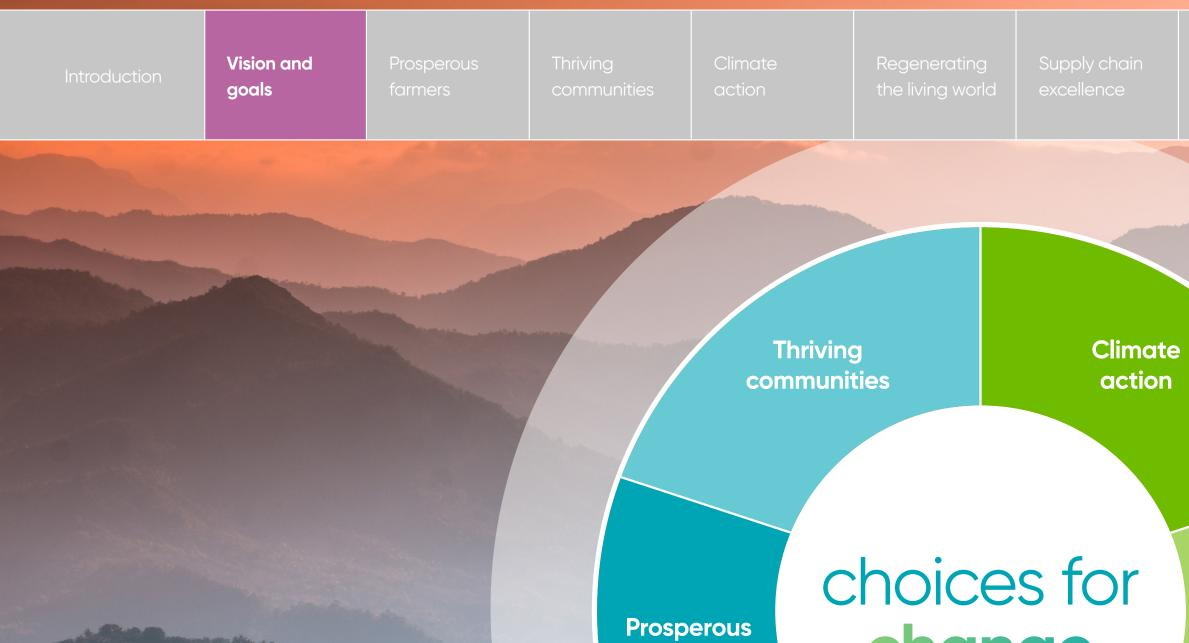
details and additional





Regenerating the living world in farming landscapes





## Looking to 2030

Focused on four interconnected pillars, built on the foundation of supply chain excellence farmers

## change

Supply chain excellence

Making
sustainability
real for our
customers

Regenerating the living world



Introduction	Vision and goals	Prosperous farmers	Thriving communities	Climate action	Regenerating the living world	Supply cha excellence		Contact details and additional information		hoices for hange
Our	2030	targe	ets							
	sperous ners		2. Thrivir comm	ng unities			Climate Iction		Regenerat the living v	
received livelihooc • 200,000	ofi farmer house enhanced d support ofi farmer hous a living income	seholds •	and child lak remediation 750,000 hou	ed human rights oor cases receive actions seholds receive utrition or health	ed d		1 & 2: > 50% reduction 3: > 30% reduction	Dn	<ul> <li>2 million ha under agricultural practic</li> <li>Becoming forest pacross our busines</li> <li>20 living landscap partnerships to regenerate nature</li> </ul>	ces positive ss pes

**Supply chain excellence** Traceability | Supplier engagement | Risk and compliance | Data and insights | Verification

Introduction	Vision and goals	Prosperous farmers	Thriving communities	Climate action	Regenerating the living world	Supply chain excellence	
Pros	sperou	us farr	<b>ners:</b>	our to	irgets		

Impact area	By 2030	By 2025
Livelihoods	1 million <b>ofi</b> farmer households have received enhanced livelihood support	600,000
	All <b>ofi</b> livelihood programs are customized to farmers' needs	All product platforms are delivering livelihood programs customized to farmers' needs
Living income	200,000 <b>ofi</b> farmer households achieve a living income	80,000
Women	250,000 <b>ofi</b> women farmers have received enhanced livelihood support	115,000 have received livelihood support
Youth	85,000 youth in farming communities have received livelihood support	35,000

\*Impact numbers are undergoing external verification at the publication time of this document and subject to change. \*\*For coffee and cocoa only, based on Coffee LENS 2.0 and Cocoa Compass 2022. Assessment underway for other platforms. Making sustainability real for our customers Contact details and additional information



### Where we are today\*

499,000

Coffee and Nuts product platforms are delivering customized livelihood programs

>50,000\*\*

94,000 have received livelihood support

20,000



### Our action plan for prosperous farmers

### Strategic goals

Governance and key policies **Risk assessment** and diagnostics

Customize livelihood support to the specific needs of farmer households

Help farmer households achieve a living income

Improve work choices and opportunities for women in farming communities

Provide vocational and work opportunities for youth in agriculture

ofi Supplier Principles ofi Agri Supplier Code AtSource system documentation Program verification

Collect farmer program data in real time via ofi Direct and digital systems

Design customized support packages using farmer segmentation model based on data from **ofi**'s farmer information system

Use our Living Income Calculator to identify living income gap hotspots, simulate impact of specific income drivers and assess progress

additional





### Actions

Impacts and outcomes

Improve yield and quality

GAP training, inputs, tools, finance, farming services

Conserve and maximize harvest value Post-harvest tools, storage facilities, logistics, premiums

### **Build resilience**

Whole-farm approach (including crop diversification), improved food crops, social capital, regenerative agri-practices training

### Be inclusive

Identify opportunities for better inclusion of women and youth providing tailored support

### Impact areas

Improved income / reduction of the living income gap

More resilient farmers and supply chains

More productive farmers delivering better quality raw materials

Capacity to invest in farms / in climate smart practices and other income generating opportunities

Better nutrition and health

Ability to provide better education to children / reduced risk of child labor

### Further outcomes

Supplier loyalty and positive community impact

Products with living income benefits

Opportunity to scale up

Reporting

### Introduction

bals

Prosperous farmers

nriving ommunities Climate action Regenerating the living wor

Supply chain excellence

### How we make it real:

Improving coffee quality and livelihoods in Guatemala

Farmer segmentation – success stories in Africa

> <u>Creating female</u> <u>entrepreneurs within</u> <u>the cocoa community</u>

Making sustainability real for our customers Contact details and additional information



## **Collaborating for change:** our partners for prosperous farmers

The Living Income Community of Practice





"We're grateful for the active involvement of **ofi** in our community. Since its inception, they have funded publicly available living income benchmarks, created opensource tools, such as the forthcoming LIGHT tool, shared best practices and openly discussed challenges they've encountered. Their thoughtful involvement in numerous meetings, webinars and research with partners helps to move the conversation forward and we look forward to their continued support."

Kaitlin Sampson Murphy, Sustainable Food Lab for LICOP



Introduction	Vision and	Prosperous	Thriving	Climate	Regenerating	Supply chain
	goals	farmers	communities	action	the living world	excellence

### Thriving communities: our targets

	Impact area	By 2030	By 2025
	Protecting Children	All identified child labor cases have received remediation actions	All high-risk supply chains have syst place to identify, prevent, and reme child labor
XA T Com		150,000 children received education support	50,000
	Protecting human rights	All identified human rights cases received remediation actions	All supply chains have systems in pl to address human rights
	Nutrition and health	750,000 households received enhanced nutrition or health support in the communities where we operate	300,000 households received nutrit or health interventions

\*Impact numbers are undergoing external verification at the publication time of this document and subject to change.

Making sustainability real for our customers Contact details and additional information

### choices for change

### Where we are today\*

rstems in nediate

ition

31% high-risk supply chains with systems in place to identify, prevent and remediate child labor

34,000

Human Rights risk assessment completed for all supply chains
99% of directly sourced volumes covered by the ofi Agri Supplier Code
ofi's new grievance platform globally accessible

187,000 households receiving nutrition or health support

Introduction	Vision and	Prosperous	Thriving	Climate	Regenerating	Supply chain
	goals	farmers	communities	action	the living world	excellence

### Our action plan for safeguarding children's and human rights

### Strategic goals

Protect children's rights and human rights in our supply chains

Governance and key policies

ofi Supplier Principles ofi Agri Supplier Code ofi Code of Conduct ofi Whistleblowing Policy ofi Anti-Bribery & Corruption Policy AtSource system governance

**Risk assessment and** 

Wageningen University & Research (WUR), human rights risk assessments (updated regularly)

Community surveys

diagnostics

Agri Supplier Code compliance and verification assessments, in-depth human rights risk assessments and management systems e.g. CLMRS (Child Labour Monitoring and Remediation Systems) or FLMRS (Forced Labour Monitoring and Remediation Systems)

AtSource system verification

**Tools** CLMRS and FLMRS to identify, remediate and monitor human rights

sustainability

details and additional

### choices for ange





### Impacts and outcomes

### Sensitization and capacity building

Sensitization at individual, household and community level, grievance mechanism promotion, building capacity of child protection committees, age-verification systems

### Access to education

School materials and fees, scholarships, birth certificates, literacy for women, infrastructure, education funds, kindergartens

### Labor services

Mechanization, labor-saving equipment, community service groups, self-help groups

### Social protection

Health insurance, community grievance mechanism, labor contracts, health centers, potable water facilities

### Tackling farmer poverty

Tailored support packages, Village Savings and Loans Associations (VSLAs), community empowerment programs

Children no longer in situations of child labor

Reduced risk of human rights incidents

More inclusive and resilient communities

Transparent and granular data to support

- Customer reporting
- Annual reporting
- Regulatory compliance and due diligence



### Our action plan for improved nutrition and health

### Strategic goals

Governance and key policies

Support households in the communities where we operate to improve their nutrition and health

WHO and UNICEF nutrition and health global guidelines

Joint monitoring programme for WASH standards

Workforce Nutrition Alliance guidance and tools

Country-level nutrition and health risk analysis

Risk assessment

and diagnostics

Farmer household data collected through **ofi**'s farmer information system

Nutrition assessment

Promoting women's health Maternity services, family planning, menstrual health and hygiene, breastfeeding, vitamin supplements

Nutrition training, cooking demos, vegetable gardens, farm diversification, biofortified crop seeds, school canteens

**Tackling malnutrition** Malnutrition screening, micronutrient supplements, therapeutic foods, deworming tablets, breastfeeding support

details and additional

### choices for change

### Actions

Infrastructure, Screening, Supplies, Training

Preventing and treating chronic and infectious diseases Health sensitization, testing, mobile clinics, water sanitation, vaccination

### Enabling wellbeing

PPE, equipment safety training, clean cook stoves, health insurance, eye and dental checks, mental health

### Improving access to nutritious foods

Impacts and outcomes

Verified program impacts

Increased productivity

Healthier and happier communities

Annual reporting

Thriving communities

### How we make it real:

Child labor monitoring and remediation

Creating safe spaces for children during the harvest period

Helping farming communities meet their own health and nutrition needs

sustainability



### **Collaborating for change:** our partners for thriving communities



"We are delighted to count **ofi** amongst our funding partners in the CLEF coalition. We are an active coalition committed to improving education for children in cocoagrowing regions of Côte d'Ivoire. We came together for three simple reasons: we want to see children in school instead of working on farms, we want to ensure that children learn, and we want to achieve impact at scale."

Mr. Faustin Koffi, Inspector General, Ministry of National Education and Literacy, Côte d'Ivoire



Introduction	Vision and goals	Prosperous farmers	Thriving communities	Climate action	Regenerating the living world	Supply chain excellence

### **Climate action: our targets**

Impact area	By 2030	By 2025	W		
Climate action toward net zero	Reduce our scope 1, 2 & 3 emissions in line with our approved SBTi targets • Scope 1 & 2: > 50% reduction • Scope 3: > 30% reduction	Submit our new Science Based Targets following SBTi FLAG & GHG Protocol guidance			
	Increase renewable energy use to 50% of total energy use in Tier 1 & 2 operations	>40% (Tier 1 Operations)	27		

\*Impact numbers are undergoing external verification at the publication time of this document and subject to change.



Making sustainability real for our customers Contact details and additional information



### Vhere we are today\*

0% reduction Scope 1 & 2 missions (2023 v 2022)

3% reduction Scope 3 missions (2023 v 2022)

7% (Tier 1 Operations)





### **Our climate action plan**

### Strategic goals

Governance and key policies

**Risk assessment** and diagnostics

Accelerate decarbonization on a path to net-zero

Offer our customers a verified carbon footprint and a pathway to low-carbon food

### SBTi

GHG Protocol

Land sector and removals guidance

Carbon footprint and hotspot analysis via AtSource Digital Footprint Calculator (DFC)

ofi traceability system and spatial database

Polygon mapping

Land use change analysis

**Tools** AtSource data system and Digital Footprint Calculator for verified footprints Carbon Scenario Planner to plan and cost climate actions Carbon Sequestration Monitoring tool for scaled monitoring of removals

sustainability

additional

### choices for change





### Reduce farm emissions

Varietal selection, soil health, nutrient management and composting, integrated pest management, crop-residue management, no-till or low-till, wastewater treatments, farm energy use and water management

### On- and off-farm carbon removal and insets

E.g. soil carbon management, agroforestry, beneficial tree planting, conservation and catchment protection, living landscapes and forest restoration

### Reducing emissions in our facilities

Concrete emission reduction plans in place across all Tier 1 & 2 sites, renewable energy targets set and development plans in place, and focused plans in place to increase our circularity in Tier 1 & 2 sites

Verifiable, low carbon products and ingredients

Emissions reductions in ongoing supply chains

Corporate reporting and regulatory compliance





Introduction	Vision and goals	Prosperous farmers	Thriving communities	Climate action	Regenerating the living world	

### **Our targets: regenerating landscapes**

	Impact area	By 2030	By 2025		
		2 million ha brought under regenerative agricultural practices in our supply chains	Regenerative Agriculture playbook of prac in place for all <b>ofi</b> product platforms		
	Regenerating	25 million beneficial trees distributed for agroforestry systems	15 million beneficial trees distributed for agroforestry systems		
	landscapes	20 living landscape partnerships established	10 living landscape partnerships establish		
		Demonstrating natural capital regeneration and value creation in living landscapes	Living landscape framework in place for regenerating natural capital at scale: ecos soils and water, and carbon in key landsco		
		All <b>ofi</b> direct supply chains are deforestation-free	Transparent monitoring across all <b>ofi</b> suppl for deforestation risks		
	Forest positive	Negligible risk of deforestation in indirect supply chains	Deforestation action plans in place across all high-risk supply chains		
		Increase in tree carbon stock across ten <b>ofi</b> strategic landscapes			

\*Impact numbers are undergoing external verification at the publication time of this document and subject to change. \*except dairy. Making sustainability real for our customers

details and additional information

### choices for <mark>change</mark>

### Where we are today ~1 million ha (land managed by supported ctices farmers in AtSource) ofi regenerative agriculture framework adopted and tested across products 11.4 million native trees distributed to farmer groups (cumulative) 7 origins with established landscape-scale partnerships ed Work in progress to update **ofi**'s living landscape systems, framework and benchmark against other standards apes Forest loss risk assessed across 100% direct oly chains supply chains (coffee and cocoa) across all of AtSource supply chains\*\* >960,000 farmer plots mapped Development of a carbon sequestration monitoring tool to assess aboveground biomass at scale

Introduction	Vision and	Prosperous	Thriving	Climate	Regenerating	Supply chain
	goals	farmers	communities	action	the living world	excellence

### Our regenerative agriculture action plan

### Strategic goals

Governance and key policies

**Risk assessment** and diagnostics

Support our farmers and suppliers to adopt regenerative agricultural practices

Develop living landscape multi-stakeholder partnerships to regenerate natural capital at scale



Living Landscapes Policy

Agri Supplier Code

Code of Conduct

ofi traceability system

AtSource system governance and regenerative agri framework ofi farmer household surveys

Farmer and land data

ofi spatial data, forest mapping, bespoke and shared risk indices

sustainability

additional



### Actions

### Improving soil health Fertility management, composting, cover crops, erosion control, sustainable biochar

### Water management Irrigation technology, riparian buffers, catchment management

### **Biodiversity on farm**

Crop varietals, pruning and green manure, intercropping, agroforestry, wildlife corridors, Integrated Pest Management (IPM) and avoidance of banned pesticides

### Carbon

Other climate-smart practices

### Impacts and outcomes

Nature-friendly farms, and healthy soils and crops

Long term farm resilience to climate related and natural disturbance

Products with verified positive natural impact

Forest-positive outcomes

Impact at scale in living landscapes

Environmental and social reporting

Reputation management

Introduction	Vision and	Prosperous	Thriving	Climate	Regenerating	Supply chain
	goals	farmers	communities	action	the living world	excellence

### **Our forest-positive action plan**

### Strategic goals

Governance and key policies Risk assessment and diagnostics

Becoming forest positive

EU Deforestation Regulation

SBTI / GHG Protocol FLAG Commitments to aim for zero deforestation

Living Landscapes Policy, Agri Supplier Code

AtSource system and traceability governance

Deforestation risk benchmarking across **ofi** sourcing

Hotspot analysis and priority setting for action and impact

ofi farmer mapping and traceability roll-out

Participation in major stakeholder alliances to end deforestation and promote landscape restoration Ta rer Gli an Cr hig Ca Making sustainability real for our customers Contact details and additional information



### Actions

Targeted expansion of farm mapping, improved remote sensing of **ofi** crops with machine learning

Global Forest Watch Premier monitoring alerts and compliance dashboard

Create deforestation action plans for all high-risk areas

Convene durable forest partnerships in high-risk sourcing areas

### Impacts and outcomes

More beneficial trees on and around farms

Deforestation-free products and verifications

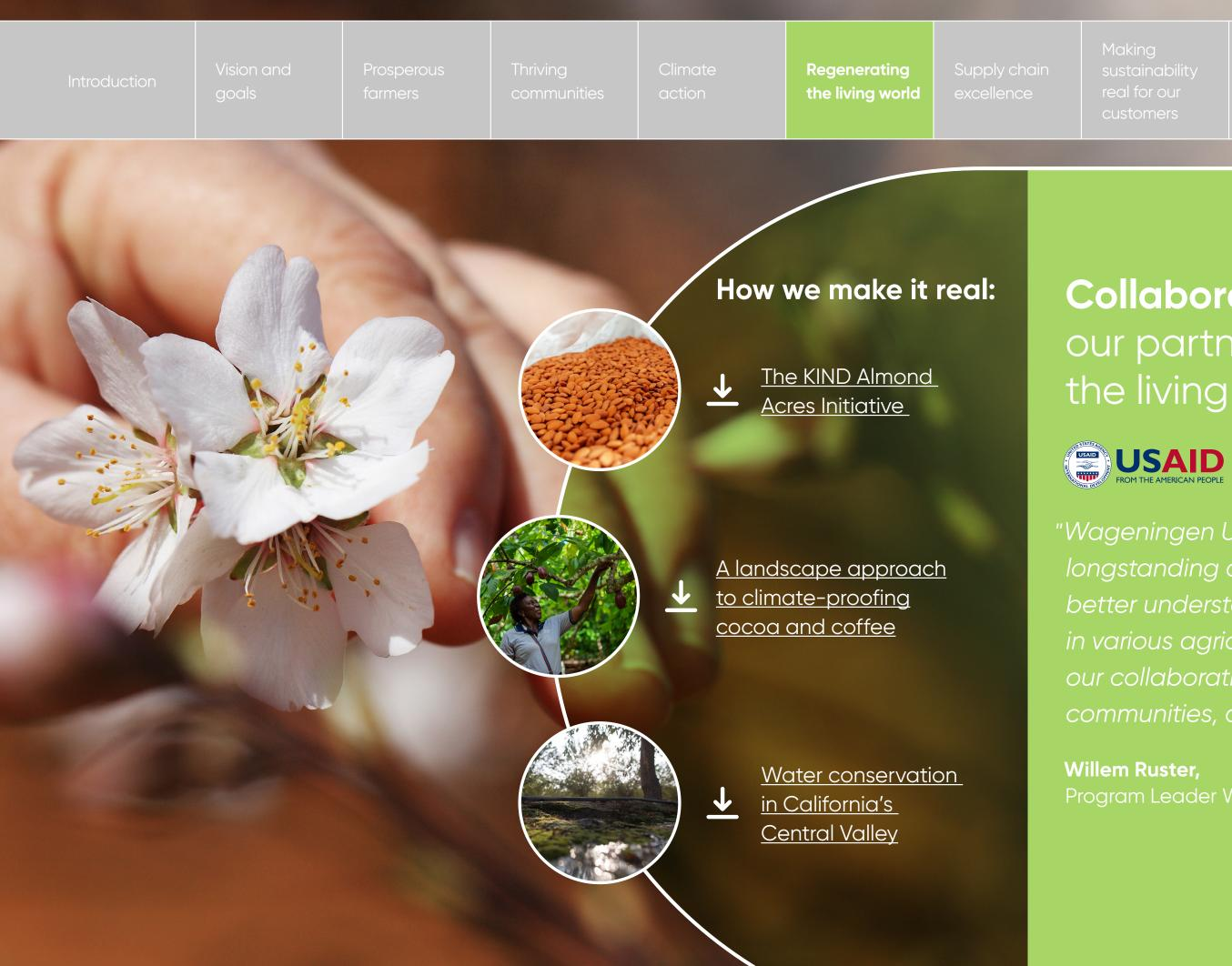
Forest conservation and restoration in landscapes

Increased CO<sub>2</sub> removal in trees and soils

Food production decoupled from deforestation

End Scope 3 emissions due to Land Use Change (LUC)

Reduced reputational risk and due diligence costs



additional



### **Collaborating for change:** our partners for regenerating the living world







"Wageningen University & Research is very pleased with its longstanding collaboration with **ofi**, in which we created a better understanding of the key social and environmental risks in various agricultural supply chains, globally. The purpose of our collaboration is to improve farmer livelihoods, empower communities, and ensure global environmental conservation."

Program Leader Wageningen Food Views



Introduction Vision and Prosperous farmers Thriving communities Climate action Regenerating the living world **Supply chain** excellence

## Supply chain excellence

The social and environmental challenges faced by the world's food systems are a matter of survival—for our suppliers, our customers, ourselves and, ultimately, our planet. Necessarily, governments are passing laws on human rights and environmental due diligence. So there's only one real choice: create supply chains that meet new levels of excellence. Making sustainability real for our customers Contact details and additional information



### Hear from our expert

"Our teams on the ground in all major growing countries engage with suppliers often in very remote areas to help drive the right practices and mitigate risks. Whether it's our extension workers conducting farm inspections and household surveys, or program coordinators engaging local authorities and community leads, this presence gives us a deep understanding of the realities on the ground.

"But customers and regulatory bodies also need to see the big picture. This is where technology can play a crucial role in making our supply chains more transparent and traceable and why we deploy proprietary digital tools like AtSource offering access to actionable data, to help deliver the impact and traceability the law demands and the Earth needs."

Flora Coffi Sika,

ofi Africa Sustainability Head





Introduction	Vision and goals	Prosperous farmers	Thriving communities	Climate action	Regenerating the living world	Supply chain excellence



### Here's what we're doing

### **Traceability**

Continual investment in putting teams on the ground in all major growing countries – including 9 cocoa, 18 coffee, 15 nuts and 10 spices origins

Investing in digital tools to drive traceability and transparency right back to farmer groups and estates



### Supplier engagement

Engaging suppliers through the ofi Agri Supplier Code, detailing the environmental, social and governance principles stated in our corporate policies that we require suppliers to uphold

Sourcing from ofi direct suppliers under the Code (99% of volumes in 2023)

Investing in farming communities through bespoke training programs, infrastructure, healthcare, sanitation and education



### Verification

We are using independent, third-party auditors to verify data on our AtSource sustainability management system

AtSource Verification Protocol ensures that audits are conducted consistently, with decisions based on a truthful, accurate and fair representation of the level of implementation vs. requirements



### **Risk and compliance**

Keeping regulation and law developments in our sights, being ready and helping, where possible, customers to meet certain requirements, such as the EU Deforestation Regulation (in force end of 2024), the European Commission's Corporate Sustainability Due Diligence Directive, and similar global regulations, and US Customs' increased enforcement of human rights

Rolling out initiatives to ensure compliance with relevant local and regional laws – such as the Child Labour Monitoring and Remediation Systems (CLMRS) in our cocoa origins

Delivering on our Purpose to Be the change for good food and a healthy future, by supplying healthy, nutritious and delicious food from sustainable food systems and regenerative agriculture, free from contamination, fertilizers, pesticides, fungicides and heavy metals, following strict quality and food safety standards



### Data and insights

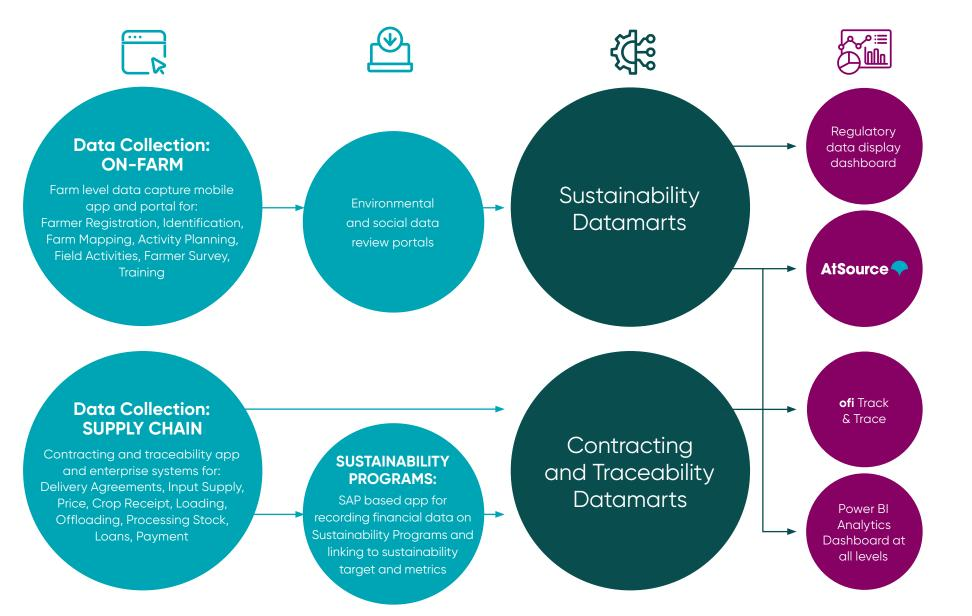
Offering our customer rich, granular social and environmental data via our sustainability management system, AtSource

Working with global experts on data and measurement to develop insights that drive action



### The technology supporting supply chain excellence

### How we deliver data and insights through the supply chain



Alongside our global sourcing network and on the ground intel, data plays a key role in our ability to offer a safe, secure supply of traceable and sustainable ingredients. This is why we are constantly innovating and developing new tools to gather even better data, improve traceability, and deliver more efficient and impactful sustainability programs.

ofi's farmer information system helps us gather, process and analyze information about farmers and the first mile of the supply chain. The data is collected by field teams and includes farm GPS locations, yields, and information about communities like the nearest schools.

ofi Direct is a mobile app that allows farmers to transact directly with ofi and gives them more control over their sales and earnings. It also offers farmers access to advice, financing and supplies, as well as the ability for **ofi** to digitally trace crops back to them.

ofi Track and Trace integrates information from our on-the-ground digital apps and ERP systems to enable traceability from farm plots to customers and provide visibility into across the supply chain. The enhanced Track and Trace system is the backbone of meeting EUDR compliance.

additional





### **Offering sustainable choices** to customers with AtSource

Making our impact real measurable comes down to the vast wealth of data that we're collecting from across the full supply chain. From this data, we can generate relevant insights and <u>verified</u> traceability that customers can access through our sustainability management system AtSource.

It provides customers with key sustainability metrics which can support corporate reporting and help them better understand their environmental, social, and economic impact, as well as enabling better choices on how to partner with **ofi** and scale positive impacts where it matters most.

### AtSource allows our customers to:

- Manage and take action to reduce sustainability risks
- Efficiently improve performance and impact through a combination of verified and data-based insights
- Report on metrics relevant to sustainability commitments
- Effectively communicate the impact of in-origin sustainability programs and partnerships

It offers a three-tier solution, with each level providing increasingly enhanced data, metrics, and insights to support customers' particular areas of sustainability focus:

### **AtSourceV**

For customers starting out on their sustainability journey and /or those who want to manage reputational risk:

- Traceability back to farmer group level or our estates
- Assurance through risk and performance assessment
- Targeted action plans for continuous improvement
- Country-level risk profiles and generic carbon and water footprints
- Deforestation due diligence
- Third-party verification every three years

For customers wanting a more detailed picture on the conditions at the source of their products. In addition to AtSourceV:

AtSource+

- Risk and performance assessment in additional sustainability requirements that go beyond our reference practices
- Granular metrics with comprehensive insights specific to each supply chain
- Advanced environmental footprints based on primary data
- Annual third-party verification
- Impact through targeted programs with stories from the field covering sustainability outcomes

Making sustainability real for our customers

details and additional

### choices for change



Find out more here

### **AtSource**

For customers who want to drive transformative, net-positive impact at scale. In addition to AtSourceV and AtSource+, this tier includes bespoke programs co-created with communities, customers and other partners like NGOs and government bodies. These are designed to regenerate landscapes in which farmers prosper and communities thrive, benefitting wider populations and the earth's ecosystems.

Introduction	Vision and	Prosperous	Thriving	Climate	Regenerating	Supply chain
	goals	farmers	communities	action	the living world	excellence

**Thank you** for reading Choices for Change. It takes a collaborative approach to drive the transformational change we all want to see, so we hope we've inspired you with choices on how to be the change with us. Together we have the expertise, partnerships, and strategy to make our collective ambitions real.

Now it's time to scale our efforts. Let's join forces in making a positive change.

**UK office** Level 5 The Adelphi 1-11 John Adam St London WC2N 6HT Singapore office 7 Straits View #20-01 Marina One East Tower Singapore 018936

www.ofi.com www.linkedin.com/company/ofi-group

### Refer to the <u>complete Choices for Change</u> <u>brochure</u> for additional detail on

Sustainability topics and material areas Targets and metrics hub

ofi sustainability glossary

Making sustainability real for our customers Contact details and additional information



# choices for change

Summary of **ofi**'s sustainability strategy for delivering transformative change by 2030 Version 1: June 2024

